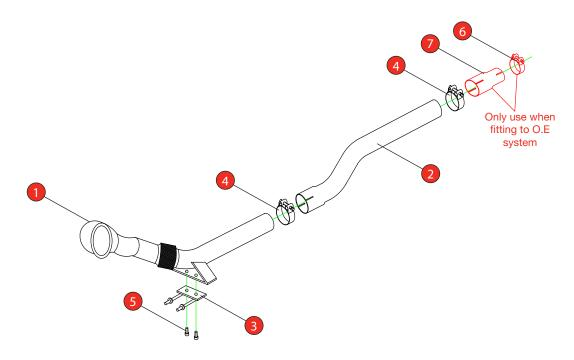




Car	Audi S3 Quattro 3Door & Sportback 8V / Saloon 8V, VW Golf MK7 R / Estate	Part No.	SVAGC005
Year	13-16 / 13-16 / 14-17 / 15-17	Fit Kits	184FK
Notes	Where not supplied use original fittings	Features	Pipe Diameter:- 76mm


Estimated Fitting Time: 2 Hours



NO.	PART NO.	DESCRIPTION	QTY		
1	544AU	Turbo Downpipe De-cat	1		
2	546AU	Front Pipe	1		
3	562AU	Mounting Bracket	1		
Fit Ki	Fit Kit				
4	Z016.10062	79mm H/D Clamp	2		
5	Z017.10808	M8 x 16mm Cap Head Bolts	2		
6	Z016.10064	63-68mm H/D Clamp (USE TO FIT TO O.E SYSTEM	1		
7	AD69	Adaptor (USE TO FIT TO O.E SYSTEM)	1		

E-MARK	N/A
DATE	17/11/17
ISSUE	03
AUTHORISED	M.Ydlibi

 $\textbf{NOTE:} \ \texttt{ENSURE} \ \texttt{SCORPION} \ \texttt{SYSTEM} \ \texttt{IS} \ \texttt{CLEAR} \ \texttt{OF} \ \texttt{MOVING} \ \texttt{PARTS} \ \texttt{AND} \ \texttt{ALL} \ \texttt{ORIGINAL} \ \texttt{FUNCTIONS} \ \texttt{WORK} \ \texttt{CORRECTLY}.$












Car	Audi S3 Quattro 3Door & Sportback 8V / Saloon 8V, VW Golf MK7 R / Estate	Part No.	SVAGC005
Year	13-16 / 13-16 / 14-17 / 15-17	Fit Kits	184FK
Notes	Where not supplied use original fittings.	Features	Pipe Diameter:- 76mm





Feed cable this side.

- A) Remove Lambda Probe from OE catalyst, then remove cable from clips indicated. (x4)
- B) Feed Lambda cable down the right hand side (as you look at the engine)
- C) Ensure Lambda cable misses the gear cables, pass to the right hand side (as you look at engine)
- D) Take Lambda cable under the engine.Fit probe into Sensor boss and tighten.















